How Food Decisions are Made: Consumer Views on Whole grains and Fiber

Shelley Goldberg, MPH, RD International Food Information Council Foundation

Just Ask for Whole Grains Conference November 5-7, 2007 Kansas City

International Food Information Council (IFIC)


Mission:


To effectively communicate science-based information on food safety and nutrition to health professionals, government officials, educators, journalists, and others providing information to consumers.



Primarily supported by the broad-based food, beverage, and agricultural industries.

IFIC and IFIC Foundation Trended Research





IFIC Foundation Food & Health Survey

http://ific.org

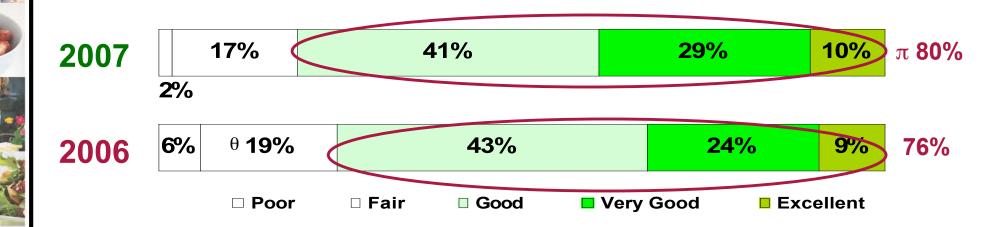


Methodology

METHODOLOGY	Web survey
POPULATION	Representative sample of Americans aged 18+
DATA COLLECTION PERIOD	February 19-March 9, 2007
SAMPLE SIZE (ERROR)	n=1,000 (<u>+</u> 3.1) pp
DATA WEIGHTING*	Data weighted to the US Census by age, education, and gender

*Weighting is a widely accepted statistical technique that is used to ensure that the distribution of the sample reflects that of the population on key demographics. With any data collection method, even when the outgoing sample is balanced to the Census, some populations are more likely than others to respond.

Majority of Consumers' Rate Their Health Status as Good, Very Good, or Excellent



Which of the following best describes your overall health status? (n=1000)

 π Significant increase from '06 θ Significant decrease from '06

INTERNATIONAL FOOD

INFORMATION

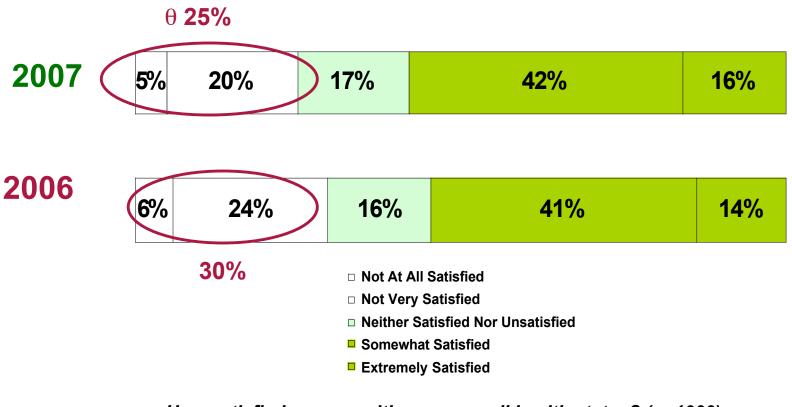
COUNCIL

NDATIO1



NDATIO

However, Not All Consumers are Satisfied with Their Health Status



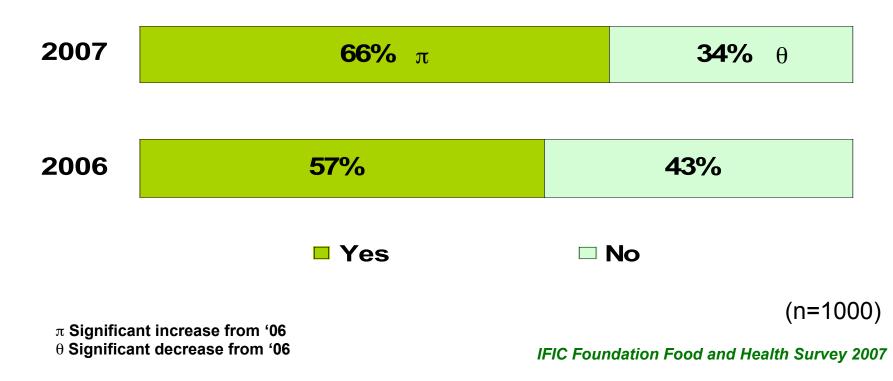
How satisfied are you with your overall health status? (n=1000)

 $\boldsymbol{\theta}$ Significant decrease from '06



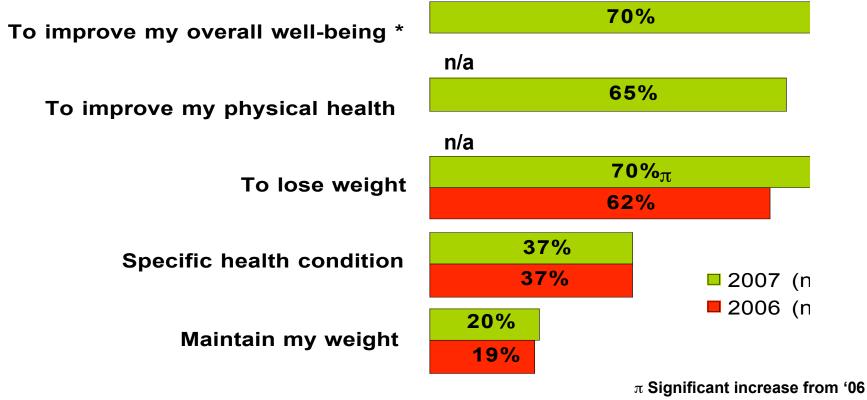
Prevalence of Dietary Changes

Over the past six months, have you made any changes in an effort to improve the healthfulness of your diet?



Drivers of Dietary Changes

For which of the following reasons, if any, are you trying to improve the healthfulness of your diet?



* *Modification from 2006:* "To improve my overall health" (69%) was changed to two items, including "To improve my overall well-being" and "To improve my physical health".

INTERNATIONAL

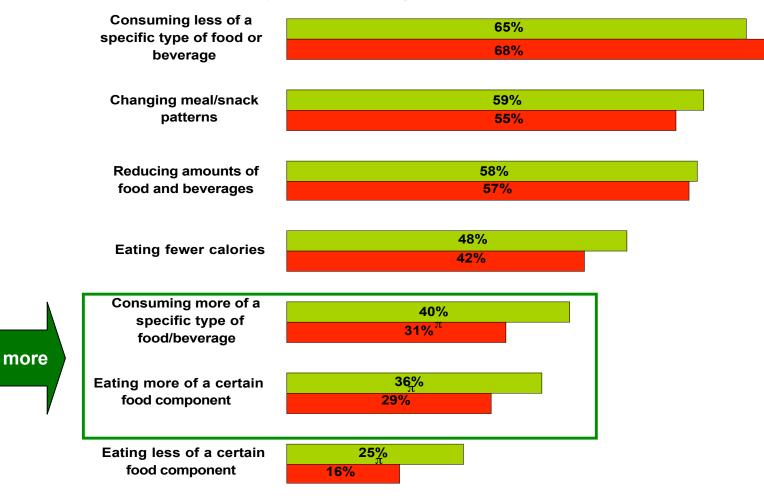
FOOD

INFORMATION COUNCIL



Changes Made to Improve Healthfulness of Diet

[Prompted] What have you done to improve the healthfulness your diet in the past six months?



 π Significant increase from '06

IFIC Foundation Food & Health Survey 2007

of



Healthfulness Increases as a Top Factor Influencing Purchasing Decisions

How much of an impact do the following have on your decision to buy foods and beverages? (n=1000)



 π Significant increase from '06



Concern with Carbohydrates

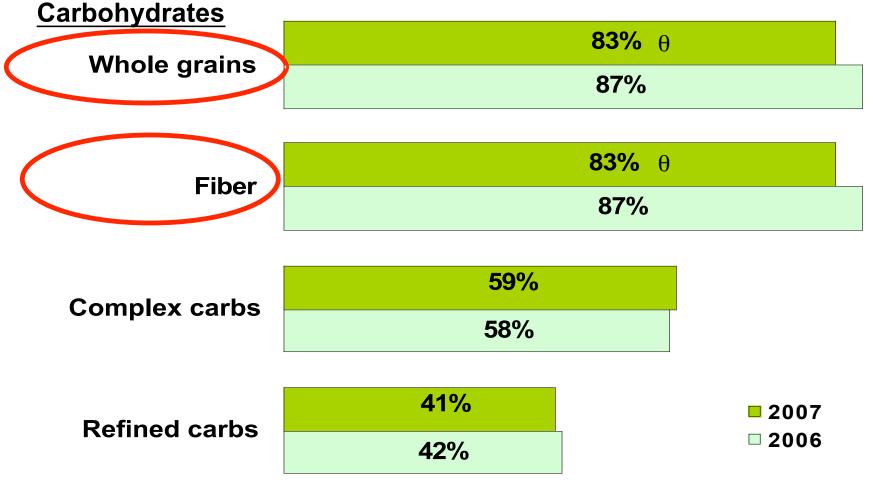
2007	19%	25%		55%
2006	22%	27%		51%
2007	20%	28%		52% π
2006	24%	30%		47%
	□ Not Concerned □ Neither		Concerned	
	(n=	=1000)		
	2006 2007	2006 22% 2007 20% 2006 24% □ Not Conc	2006 22% 27% 2007 20% 28% 2006 24% 30%	2006 22% 27% 2007 20% 28% 2006 24% 30% • Not Concerned • Neither

 π Significant increase from '06



Awareness of Sugars, Low-Calorie Sweeteners, and Carbohydrates

Percent Heard (n=1000)



 $\boldsymbol{\theta}$ Significant decrease from '06



Carbohydrates Consumption Trends

	2007 (n=215) 2 <mark>%</mark>	61%		3	37%	
Refined carbs	2006 (n=223) 6%	56%		3	38%	
	2007 (n=320)	28%	27%	44%	6	
Complex carbs	2006 (n=301)	23%	29%	48%		
Whole grains	2007 (n=410)		71%	<mark>3</mark> %	26%	
whole grains	2006 (n=424)		73%	5%	22%	
	2007 (n=427)		72%	<mark>2</mark> %	25%	
Fiber	Fiber 2006 (n=427)		73%	5%	23%	
		□ More	Less	Neither		

IFIC Functional Foods/ Foods for Health Research 1998, 2000, 2002, 2005, and 2007

- Measure consumer interest in and awareness of "functional foods" and "personalized nutrition"
- Methodology: Telephone survey by Cogent Research, Cambridge, MA (1998, 2000, 2002); Web-based survey (2005, 2007)
- Sample population: randomly selected U.S. Adults (18 ≥ yrs old)

International

Information

Food

Council

Completed interviews/sample size: 1,000 (2005-2007)

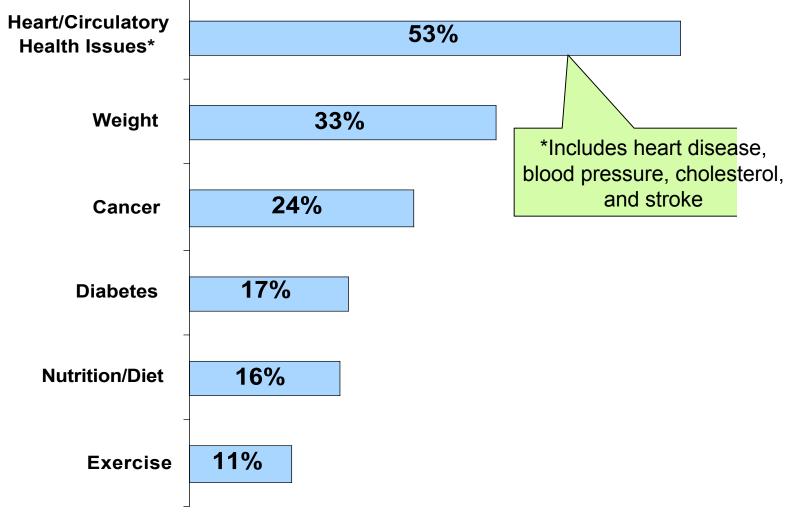


2007 Consumer Attitudes toward Functional Foods/ Foods for Health



EXECUTIVE SUMMARY

Americans' Top Health Concerns



What are your top three health concerns, listed in order of importance to you?

(Unaided, Multiple Responses) (n=1000)

International

Information

Food

Council



Information

Council

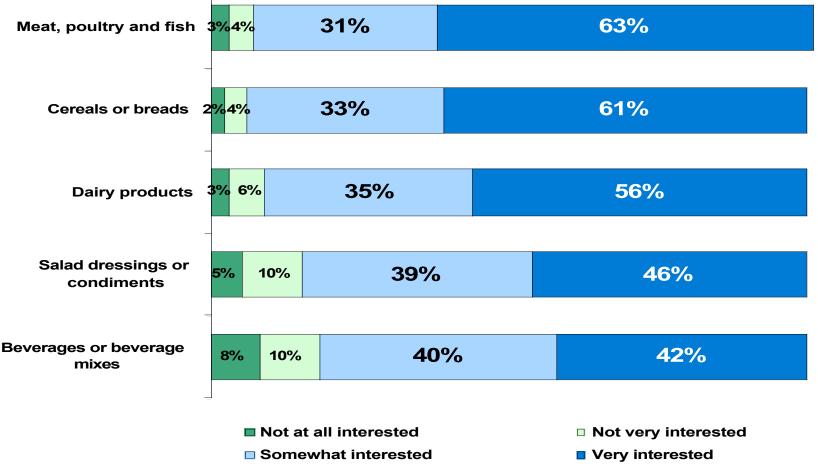
Top Ten "Functional Foods" Named by Consumers

- 1. Fruits and vegetables
- 2. Fish, fish oil, seafood
- 3. Milk and other dairy products
- 4. Whole grains, including oats, oat bran, oatmeal
- 5. Fiber
- 6. Green tea
- 7. Meat, red meat, and chicken
- 8. Water
- 9. Herbs/spices
- 10. Nuts

What is the (first/second/third) food or food component that comes to mind that is thought to have health benefits beyond basic nutrition? (n=1000)



Consumers are Interested in Getting Health Benefits From a Wide Variety of Foods



Which of the following types of food, if any, would you be interested in consuming if they had any of the specific benefits that you wanted from food components? (n=891)



Food Components Identified as Benefiting Cardiovascular Health

High Cholesterol/Heart Disease

- Oats/oat bran 18%
- Cereal 12%
- Fish/fish oil 7%
- Garlic 5%
- Whole Grain 5%
- Low-fat foods 2%
- Fiber 4%

High Blood Pressure

- Garlic 7%
- Oats, oat bran 4%
- Fish, fish oil 4%
- Cereal 3%
- Fiber 2%

For each disease and health concern, please indicate, as far as you know, what <u>foods or food</u> <u>components</u> are thought to reduce the risk of that health concern. (Split Sample, n=499)



Food

Council

Information

Food Components Identified as Beneficial in Obesity Prevention & Weight Management

Obesity/ Prevention of Unhealthy Weight Gain

- Water 7%
 Low-fat foods 6%
 Milk 6%
 Fish, fish oil 4%
- Fiber 3%
- Whole Grain 3%
 Green tea 3%

Weight Management

•	Low-fat foods	6%
•	Milk	5%
•	Fiber	4%
•	Green tea	3%
•	Whole grain	3%

• Fish, fish oil 3%

For each disease and health concern, please indicate, as far as you know, what <u>foods or food</u> <u>components</u> are thought to reduce the risk of that health concern. (Split Sample, n=499)



Information

Council

Food Components Identified as Reducing the Risk of Certain Cancers

Breast Cancer

٠	Milk	5%
•	Broccoli	3%
•	Green, leafy veg.	3%
	-	

• Soy 2%

Prostate Cancer

- Tomatoes 5%
- Saw palmetto 4%

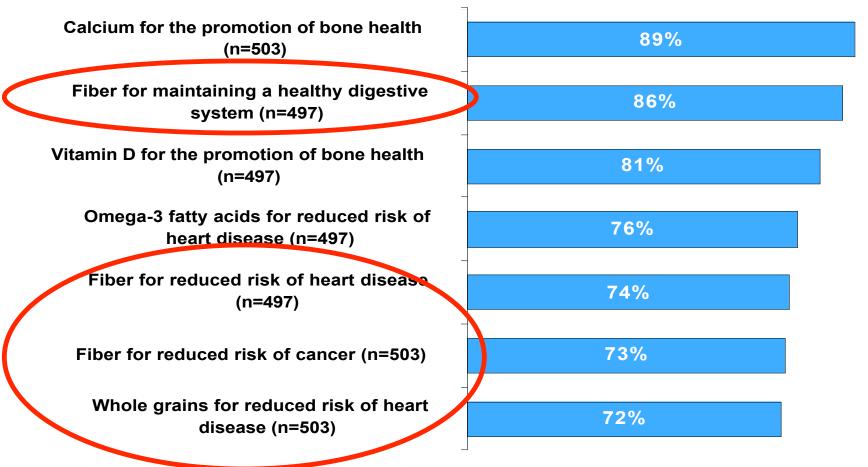
Colon Cancer

•	Fiber	20%
•	Whole grain	4%
•	Green, leafy veg.	6%
•	Broccoli	4%
•	Water	2%

• Bran 2%

For each disease and health concern, please indicate, as far as you know, what <u>foods or food</u> <u>components</u> are thought to reduce the risk of that health concern. (Split Sample, n=499)

High Awareness of Some Long-Established Diet & Health Pairs



For each of the following food components or nutrients, please tell us whether you are aware that that food component or nutrient is thought to provide each of the following health benefits (Split Sample).

International

Information

Food

Council

Top Food Components Consumed for Added Benefits

Fiber for maintaining a healthy digestive system	37%	57%
(n=427)	0770	57 /0
Calcium for the promotion of bone health (n=449)	37%	56%
Whole grains for reduced risk of heart disease (n=362)	40%	56%
Vitamin D for the promotion of bone health (n=403)	39%	53%
Antioxidants for protection against free radical		
damage implicated in aging and various chronic diseases (n=357)	41%	52%

Very or somewhat likely to consume

International

Information

Food

Council

Already eating for that effect

Please indicate how likely you are to begin eating each of the food components or nutrients for each of the health benefits in the next 12 months (Split Sample).



In Summary

- A high majority of consumers (83%) are aware of fiber an whole grains.
- Of those who are aware, nearly all understand that whole grains and fiber are healthful.
- Consumers identify whole grains and fiber as food components thought to benefit certain health conditions such as reducing the risk of heart disease or cancer.
- Taste is the most important factor in purchasing decisions but healthfulness is increasing in priority.

INFORMATI

IINDATIO

Thank You

For more information:

IFIC Foundation 1100 Connecticut Avenue NW, Suite 430 Washington, DC 20036 Phone: (202) 296-6540 Web: <u>http://ific.org</u>